

ℳ ↑ ... Duration of effectiveness of vaccines against SARS-CoV-2 infection and COVID-19 disease: results of a systematic review and meta-regression



Daniel R Feikin*, Melissa M Hiqdon*, Laith J Abu-Raddad, Nick Andrews, Rafael Araos, Yair Goldberg, Michelle J Groome, Amit Huppert, Katherine L O'Brien, Peter G Smith, Annelies Wilder-Smith, Scott Zeger, Maria Deloria Knoll*, Minal K Patel*

Lancet 2022; 399: 924-44 Published Online February 21, 2022 https://doi.org/10.1016/

50140-6736(22)00152-0

This online publication has been corrected. The corrected version first appeared at thelancet.com on April 4, 2022

See Comment page 887

*Contributed equally

Department of Immunisations, Vaccines, and Biologicals, WHO. Geneva, Switzerland (D R Feikin MD. K L O'Brien MD. A Wilder-Smith MD, M K Patel MD); International Vaccine Access Center. Department of International Health (M M Higdon MPH, M Deloria Knoll PhD) and Department of Epidemiology (Prof S Zeger PhD), John Hopkins Bloomberg School of Public Health, Baltimore, MA, USA: Infectious Disease Epidemiology Group, Weill Cornell Medicine-Oatar. Doha. Qatar (L | Abu-Raddad PhD): UK Health Security Agency, London, UK (N Andrews PhD); Instituto de Ciencias e Innovacion en Medicina, Facultad de Medicina, Clinica Alemana Universidad del Desarrollo, Santiago, Chile (R Araos MD); Advanced Centre for Chronic Diseases, Santiago, Chile (R Araos): Technion Israel Institute of Technology, Haife, Israel (Y Goldberg PhD); The Gertner Institute for Epidemiology and Health Policy Research, Sheba Medical Centre, Tel Aviv University, Tel Aviv, Israel (A Huppert PhD): National Institute for Communicable Diseases, Division of the National Health Laboratory Service, Johannesburg, South Africa (M J Groome PhD); School of Pathology, Faculty of Health Sciences, University of the Witwatersrand,

Johannesburg, South Africa (M J Groome); MRC International

Statistics and Epidemiology

Background Knowing whether COVID-19 vaccine effectiveness wanes is crucial for informing vaccine policy, such as the need for and timing of booster doses. We aimed to systematically review the evidence for the duration of protection of COVID-19 vaccines against various clinical outcomes, and to assess changes in the rates of breakthrough infection caused by the delta variant with increasing time since vaccination.

Methods This study was designed as a systematic review and meta-regression. We did a systematic review of preprint and peer-reviewed published article databases from June 17, 2021, to Dec 2, 2021. Randomised controlled trials of COVID-19 vaccine efficacy and observational studies of COVID-19 vaccine effectiveness were eligible. Studies with vaccine efficacy or effectiveness estimates at discrete time intervals of people who had received full vaccination and that met predefined screening criteria underwent full-text review. We used random-effects meta-regression to estimate the average change in vaccine efficacy or effectiveness 1-6 months after full vaccination.

Findings Of 13744 studies screened, 310 underwent full-text review, and 18 studies were included (all studies were carried out before the omicron variant began to circulate widely). Risk of bias, established using the risk of bias 2 tool for randomised controlled trials or the risk of bias in non-randomised studies of interventions tool was low for three studies, moderate for eight studies, and serious for seven studies. We included 78 vaccine-specific vaccine efficacy or effectiveness evaluations (Pfizer-BioNTech-Comirnaty, n=38; Moderna-mRNA-1273, n=23; Janssen-Ad26.COV2.S, n=9; and AstraZeneca-Vaxzevria, n=8). On average, vaccine efficacy or effectiveness against SARS-CoV-2 infection decreased from 1 month to 6 months after full vaccination by 21.0 percentage points (95% CI 13·9-29·8) among people of all ages and 20·7 percentage points (10·2-36·6) among older people (as defined by each study, who were at least 50 years old). For symptomatic COVID-19 disease, vaccine efficacy or effectiveness decreased by 24.9 percentage points (95% CI 13.4-41.6) in people of all ages and 32.0 percentage points (11·0-69·0) in older people. For severe COVID-19 disease, vaccine efficacy or effectiveness decreased by 10.0 percentage points (95% CI 6.1-15.4) in people of all ages and 9.5 percentage points (5.7-14.6) in older people. Most (81%) vaccine efficacy or effectiveness estimates against severe disease remained greater than 70% over time.

Interpretation COVID-19 vaccine efficacy or effectiveness against severe disease remained high, although it did decrease somewhat by 6 months after full vaccination. By contrast, vaccine efficacy or effectiveness against infection and symptomatic disease decreased approximately 20-30 percentage points by 6 months. The decrease in vaccine efficacy or effectiveness is likely caused by, at least in part, waning immunity, although an effect of bias cannot be ruled out. Evaluating vaccine efficacy or effectiveness beyond 6 months will be crucial for updating COVID-19 vaccine policy.

Funding Coalition for Epidemic Preparedness Innovations.

Copyright © 2022 The Author(s). Published by Elsevier Ltd. This is an Open Access article under the CC BY 4.0 license.

Introduction

Almost 2 years into the COVID-19 pandemic, several COVID-19 vaccines have received Emergency Use Listing or Emergency Use Authorisation (EUL or EUA) by regulatory authorities and WHO on the basis of vaccine efficacy results from randomised controlled trials.1 Efficacy results at the time of EUL or EUA, however, had a median follow-up time after full vaccination of only 2-3 months. Estimates of vaccine

effectiveness among people vaccin-ated as part of national vaccine rollouts were similar to the efficacy results in the first few months after vaccine introduction.² Assessing the duration of protection for COVID-19 vaccines over longer time periods, however, requires continued monitoring. Knowing whether and to what extent vaccine effectiveness wanes is crucial to inform vaccine policy decisions, such as the need for, timing, and target populations for booster doses.

Research in context

Evidence before this study

Approximately 1 year after the first introductions of COVID-19 vaccines, many studies have been published that assess vaccine efficacy and effectiveness after full vaccination. Several systematic reviews of studies on COVID-19 vaccine efficacy and effectiveness have been published, but none focused on how vaccine efficacy or effectiveness changes with time since vaccination. We systematically reviewed the evidence for changes in COVID-19 vaccine efficacy or effectiveness with time since full vaccination for various clinical outcomes. Additionally, our review summarises evidence for rates of breakthrough infections caused by the delta variant among people who were vaccinated, stratified by time since vaccination. In interpreting these studies, we discuss potential biases in evaluating changes in vaccine effectiveness with time since vaccination. We searched for studies that evaluated vaccine efficacy or effectiveness at discrete time intervals after full vaccination from June 17, 2021 to Dec 2, 2021 in PubMed, Embase, medRxiv, bioRxiv, khub, Research Square, SSRN, Eurosurveillance.org, Europepmc.org, and the WHO COVID-19 database, which compiles searches of more than 100 databases, including Scopus, Web of Science, and grey literature. We searched for studies with several variations of the primary key search terms "COVID-19", "SARS-CoV-2", and "vaccine" (including names of specific vaccines) and "randomized controlled trial" or "vaccine effectiveness" (including names of specific study designs). We also searched regulatory agency databases. Studies were included if they presented vaccine efficacy or effectiveness estimates at discrete time intervals from people who were fully vaccinated compared with those who were unvaccinated for SARS-CoV-2 infection, COVID-19 symptomatic disease, or severe disease, for any vaccine that has received Emergency Use Listing by WHO. Vaccine efficacy or effectiveness estimates confined to a single variant were analysed separately from those obtained from a mixture of variants. Random-effects meta-regression was used to estimate the mean change in vaccine efficacy or effectiveness from 1 month to 6 months after full vaccination. After applying exclusion criteria, we included 18 studies of vaccine efficacy or

effectiveness at discrete time intervals after full vaccination and seven studies in which risk of breakthrough infection could be assessed by time of vaccination. In addition, the same search strategy was used to find studies presenting analyses of breakthrough infections, in which the rate, risk, or odds of COVID-19 outcomes among different vaccine cohorts (ie, vaccinated at different times) were included.

Added value of this study

We found that during the 6 months after full vaccination, vaccine efficacy or effectiveness against SARS-CoV-2 infection and symptomatic COVID-19 disease decreased by approximately 20–30 percentage points, on average, for the four vaccines that we evaluated. By contrast, most studies showed that vaccine efficacy or effectiveness against severe disease was maintained above 70% after full vaccination, with minimal decrease to 6 months (approximately 9–10 percentage points). This is the first systematic review and meta-regression to date, to our knowledge, that describes the timing and magnitude of decreasing vaccine efficacy or effectiveness over time since full vaccination, by disease outcome.

Implications of all the available evidence

Studies of the duration of protection of COVID-19 vaccine effectiveness indicate that vaccine effectiveness decreases more against infection and symptomatic disease than against severe disease in the 6 months after full vaccination. This decreasing vaccine efficacy or effectiveness is probably caused by, at least in part, waning immunity. Several biases, however, can affect estimates of declining vaccine efficacy or effectiveness over time. Whether vaccine efficacy or effectiveness will eventually decrease further against severe disease, and in the setting of new variants such as omicron, requires ongoing evaluation at later timepoints after full vaccination. Policy makers considering the need and timing of booster doses should integrate vaccine-specific and outcome-specific evidence of decreasing vaccine efficacy or effectiveness with other considerations, such as vaccine coverage and supply, prioritisation relative to primary-series vaccination, programmatic issues, and local COVID-19 epidemiology.

Group, London School of Hygiene & Tropical Medicine, London, UK (Prof P G Smith DSc)

Correspondence to: Dr Daniel R Feikin, Department of Immunisations, Vaccines, and Biologicals, WHO, Geneva, Switzerland feikind@who.int

Several systematic reviews of COVID-19 efficacy and effectiveness studies have been published, but none have evaluated the duration of protection of COVID-19 vaccines. We systematically reviewed the evidence for the duration of protection of COVID-19 vaccines against various clinical outcomes by assessing studies that evaluate vaccine efficacy or effectiveness at various time periods after vaccination. Additionally, we established rates of breakthrough infection due to the delta variant among vaccinated people stratified by time since vaccination.

Methods

Search strategy and selection criteria

Since June 17, 2021, WHO and the International Vaccine Access Center at Johns Hopkins Bloomberg School of Public Health (MA, USA) have been tracking the emerging evidence for COVID-19 vaccine efficacy or effectiveness and have posted their methodology and updated weekly results on the VIEW-HUB website." For this systematic review, we followed PRISMA guidelines (appendix pp 2–5) and considered peerreviewed and preprint studies published from June 17, 2021, to Dec 2, 2021. Randomised controlled trials of COVID-19 vaccine efficacy and observational studies of COVID-19 vaccine effectiveness were eligible. We searched the following databases and preprint servers without language restrictions: PubMed, Embase, medRxiv, BioRxiv, khub, Research Square, SSRN, Eurosurveillance.org, Europepmc.org, and the WHO COVID-19 database, which compiles searches of more

For more on the **VIEW-HUB website** see https://view-hub. org/covid-19/effectivenessstudies

See Online for appendix

than 100 databases, including Scopus, Web of Science, and grey literature. The search strategy is described in the appendix (p 6). During full-text review, a vaccine efficacy or effectiveness study was excluded if it did not meet predefined criteria (appendix p 7). Only vaccine efficacy or effectiveness estimates that compared people who were fully vaccinated with those who were unvaccinated were included; we excluded estimates that included people who were partially vaccinated. In addition, we searched the US Food and Drug Administration and European Medicines Agency websites for manufacturer applications for approval of additional or booster doses. Discrepancies in study inclusion were resolved by discussion among three investigators (MMH, MDK, and MKP).

Most COVID-19 vaccine efficacy or effectiveness studies have given results as cumulative vaccine efficacy or effectiveness after full vaccination through variable time periods of follow-up. However, cumulative vaccine efficacy or effectiveness estimates over several months can distort estimates of waning immunity, particularly if most cases occur in the earlier or later parts of the follow-up period. Therefore, we applied a second set of inclusion and exclusion criteria after the initial search, undertaken by two investigators (MKP and MMH). First, studies were included if they presented several vaccine efficacy or effectiveness estimates for discrete time intervals after the final dose in the primary series. Second, to allow sufficient time for potential waning to occur, studies were excluded if they did not provide at least one vaccine efficacy or effectiveness estimate 3 months after the final dose (appendix pp 8-9). Third, we excluded studies that combined several vaccines in vaccine effectiveness estimates because vaccines of differing effectiveness were often introduced at different times to varying target populations, which could lead to confounding of vaccine effectiveness estimates at different time intervals.

An approach to disaggregate decreasing vaccine effectiveness caused by waning immunity from decreased effectiveness due to a newly prevalent variant is to compare rates or risks of vaccine breakthrough infections by time since vaccination during a time period in which a single variant is predominant. For this approach, we considered studies of breakthrough infection (ie, infection or disease among people who were fully vaccinated only) identified through the fulltext review. One study was eligible for both analyses.10 We included studies that provided risk ratios, rate ratios, or odds ratios of breakthrough infection (or provided data to calculate them) among different vaccine-recipient cohorts (ie, people vaccinated at different times). We only included studies that identified cases during periods in which delta was the predominant variant.

All studies that met the inclusion criteria for both analyses were evaluated for bias using the risk of bias 2 tool for randomised controlled trials or the risk of bias in non-randomised studies of interventions tool.^{11,12}

Data analysis

Populations, intervention, comparators, and outcomes are described (appendix p 10). For the main analysis, the primary outcome measure was vaccine efficacy or effectiveness and 95% CI at each time interval after the final dose of the primary vaccine series. We extracted adjusted vaccine efficacy or effectiveness results for each outcome (infection, symptomatic disease, and severe disease) by vaccine, age group (all ages and older people), and variant setting. We only extracted vaccine efficacy or effectiveness estimates for time intervals during which a person could have been fully vaccinated considered as having received the complete primary vaccine schedule followed by enough time to develop immunological protection, as defined in the clinical trials for each vaccine (ie, ≥7 days from the second dose for Pfizer-BioNTech Comirnaty and ≥14 days from the second dose for AstraZeneca-Vaxzevria and Moderna-mRNA-1273 and from the first dose of Janssen-Ad26.COV2.S). Because vaccine efficacy or effectiveness might have been lower against some variants of concern (VOCs) and the prevalence of VOCs in a study population could change over time,4 we evaluated vaccine efficacy or effectiveness estimates for two variant settings separately. In the first variant setting, we evaluated vaccine efficacy or effectiveness estimates over time for a single VOC, either as determined by genomic sequencing or during a period when that variant was predominant, including from settings with only non-VOC variants, and from settings with both non-VOCs and Alpha variants, because of minimal differences in vaccine efficacy or effectiveness.¹³ In the second setting, we evaluated settings in which there was a mixture of variants over time, including some periods with non-Alpha VOCs in circulation. To visually show the duration of vaccine efficacy or effectiveness over time, we plotted vaccine efficacy or effectiveness at the median timepoint for each time interval separately by outcome, age group, and variant context (appendix pp 11-12). The set of vaccine efficacy or effectiveness estimates over time for each unique study-vaccine grouping are shown.

The average change in vaccine efficacy or effectiveness over time was estimated using a linear mixed-effects model for the repeated measures within each study-vaccine group (PROC MIXED, SAS version 9.4; appendix pp 13–14). We regressed the log of 1 minus vaccine efficacy or effectiveness on the log of months since vaccination (to maintain a linear relationship between vaccine efficacy or effectiveness and time in months). SEs of the natural logarithm of 1 minus vaccine efficacy or effectiveness, derived from the 95% CIs for the vaccine efficacy or effectiveness reported by each study, were squared to produce estimates of residual variances for inverse weighting in the linear mixed-effects model. The model had a random intercept and slope over time for each study-vaccine group (ie, each line in figures).

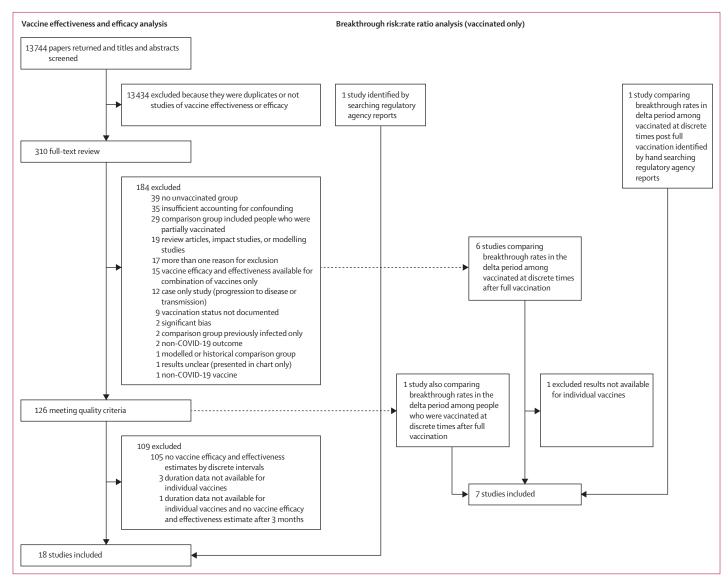


Figure 1: Study selection

For vaccine efficacy or effectiveness estimates of 100% for which 95% CIs were not estimable, we approximated the SEs using study data and added 0.5 cases to each group. We excluded vaccine efficacy or effectiveness estimates with 95% CIs for which the lower bound was up to 0% and the upper bound was 100%, because 95% CIs were uninformative. Models were run for each outcome, age group, and variant context combination. Because we did not observe substantial differences in the results for single-variant versus mixed-variant settings, we also estimated the change in vaccine efficacy or effectiveness combining both variant settings to increase precision around summary estimates.

For the analysis of vaccine breakthrough delta infections, we extracted data on study design, population size, testing period, vaccines in use, age group, outcome, cases, and denominator for cohorts of people grouped

by time since final dose. We calculated incidence rates or risk from case and denominator data for each vaccinated cohort. Incidence rate or risk ratios (IRRs) were calculated by dividing the incidence rate or risk of each vaccinated cohort by that of a reference group. The vaccinated cohort most recently vaccinated was used as the reference group. 95% CIs for IRRs were calculated from raw study data using the Byar method for rates and the Taylor series method for risks. Studies presenting adjusted odds ratios of breakthrough infection with 95% CIs were also included (n=3). Incidence rate or risk, and odds ratios with 95% CIs were visualised on graphs for each vaccinated cohort.

Role of the funding source

The Coalition for Epidemic Preparedness Innovations (CEPI) supports the ongoing literature review and data

	Study design (variables controlled for in the vaccine efficacy and effectiveness estimates)	Vaccine	Age group	Disease outcome*	Variant to which vaccine efficacy or effectiveness estimates apply†	Time interval since final dose, days	Vaccine efficacy or effectiveness (95% CI)
Goldberg et al	Retrospective cohort (age, week of	Pfizer-BioNTech	≥60 years	Any infection	Delta‡	41-91§	82 (70 to 89)
(Israel)10	infection, past PCR tests, sex, and	(Comirnaty)				72-121§	81 (73 to 86)
	demographic group)					102-137§	73 (67 to 79)
						118-152§	74 (68 to 79)
						133-166§	67 (59 to 73)
						147-180§	63 (58 to 67)
						161-196§	57 (52 to 62)
			-60 wars	Severe disease	Delta‡	102-152§	92 (87 to 95)
			≥60 years	Severe disease	Delta+		
						133-180§	88 (84 to 91)
ELC. LL. LAUGANIO			.0			161-211§	85 (81 to 88)
El Sahly et al (USA)19	Randomised controlled trial	Moderna (mRNA-1273)	≥18 years	Any symptomatic disease	Mixture of variants	7-59	91.8 (86.9 to 95.1)
		(11111111111111111111111111111111111111		uiscusc		2–119	94·0 (91·2 to 96·1)
T . 1/		DC D' NIT I	42			≥120	92·4 (84·3 to 96·8)
Thomas et al (several countries) ²⁰	Randomised controlled trial	Pfizer-BioNTech (Comirnaty)	≥12 years	disease	Mixture of variants	7-59	96·2 (93·3 to 98·1)
coontines,		(6011111111111)		aisease		60-119	90·1 (86·6 to 92·9)
EDA /		, (A la C	40			≥120	83·7 (74·7 to 89·9)
FDA (several countries) ²¹	Randomised controlled trial	Janssen (Ad26. COV2.S)	≥18 years	Any symptomatic disease	Mixture of variants	15-28	72·3 (62·1 to 80·1)
coontines,		2012.5)		aisease		29-56	61.7 (52.5 to 69.2)
						57-112	50·8 (40·2 to 59·7)
			.0	c !:		≥113	45·2 (33·0 to 55·3)
			≥18 years	Severe disease	Mixture of variants	15-28	65·5 (27·3 to 85·0)
						29-56	85·7 (71·0 to 93·7)
						57-112	67·8 (44·2 to 82·2)
Chanada III.	Total and the control of the characters and the control of the characters and the control of the	D6 D:-NTI-	42	A i f	D-lt-	≥113	71.7 (51.4 to 84.3)
Chemaitelly et al (Qatar) ²²	Test negative case-control study (sex, age group, nationality, reason	Pfizer-BioNTech (Comirnaty)	≥12 years	Any infection	Delta	31-60	73·3 (63·6 to 80·4)
(()	for PCR testing, and calendar week	()				61-90	62·4 (50·2 to 71·6)
	of PCR test)					91-120	35·1 (14·7 to 50·6)
						121-150	20·4 (-1·9 to 37·8)
			C0	A : f	NA:	151-214	17·9 (-12·9 to 40·3)
			≥60 years	Any infection	Mixture of variants	31-60	71·9 (65·4 to 77·2)
						61-90	67·4 (57·4 to 75·1)
						91-120	53·3 (26·9 to 70·2) 79·3 (50·2 to 91·4)
						121-150	,
						151-180 >180	15·4 (-88·8 to 62·1) 6·6 (-93·4 to 54·9)
			- 12 voors	Severe disease	Mixture of variants	31-60	96·8 (93·9 to 98·3)
			≥12 years	Severe disease	WIXLUIE OF VARIABLES	61-90	94·3 (89·1 to 97·0)
						91-120	83.7 (65.5 to 92.3)
							100 (75.5 to 100)¶
						121-150	, , , , , , , , , , , , , , , , , , , ,
						151-180 >180	88·9 (52·1 to 97·4)
			>60,4025	Severe disease	Mixture of variants		55.6 (-44.3 to 86.3)
			≥60 years	Severe ulsease	WINKLUIE OF VARIABLES	31-60	96·5 (90·4 to 98·7)
						61-90	90·4 (79·2 to 95·6)
						91-120	78·3 (42·8 to 91·7)
						121-150	100·0 (31·6 to 100)¶ 66·7 (-220·5 to 96·5)
						151-180 >180	50·0 (-451·4 to 95·5)
							able 1 continues on next page)
						(10	able 1 continues on next page)

	Study design (variables controlled for in the vaccine efficacy and effectiveness estimates)	Vaccine	Age group	Disease outcome*	Variant to which vaccine efficacy or effectiveness estimates apply†	Time interva since final dose, days	l Vaccine efficacy or effectiveness (95% CI)
(Continued from prev	vious page)						
Martinez-Baz et al	Prospective cohort (age, sex,	Janssen (Ad26.	≥18 years	Any infection	Mixture of variants	<90	52 (44 to 59)
(Spain) ²³	chronic conditions, contact setting, month, and vaccination status of	COV2.S)				≥90	28 (-8 to 53)
	index case)	Moderna	≥18 years	Any infection	Mixture of variants	<90	85 (80 to 88)
	,	(mRNA-1273)				≥90	67 (50 to 78)
		Pfizer-BioNTech	≥18 years	Any infection	Mixture of variants	<90	70 (67 to 73)
		(Comirnaty)				≥90	63 (58 to 68)
Thompson et al	Test negative case-control study	Moderna	≥50 years	Severe disease	Alpha and non-variant of	28-41	89 (83 to 93)
(USA) ²⁴	(age, geographical region, calendar time, local virus circulation, and	(mRNA-1273)			concern*	42-55	93 (87 to 97)
	propensity for vaccination)					56-69	96 (92 to 98)
	, , ,					70-83	86 (75 to 92)
						84-97	93 (82 to 97)
						>111	95 (79 to 99)
		Pfizer-BioNTech	≥50 years	Severe disease	Alpha and non-variant of	28-41	95 (91 to 97)
		(Comirnaty)			concern‡	42-55	86 (79 to 91)
						56-69	83 (75 to 89)
						70-83	90 (82 to 94)
						84-97	87 (76 to 93)
						98-111	75 (57 to 85)
						>111	83 (64 to 92)
						28-41	89 (83 to 93)
						(Table 1 continues on next page

abstraction. CEPI had no role in the study design, data analysis, data interpretation, or writing of this report.

Results

13744 studies were screened, and 310 underwent full-text review (figure 1). After applying two sets of inclusion and exclusion criteria, 18 studies were included in the vaccine efficacy or effectiveness analysis. Seven studies were peer-reviewed publications, ten were not peer-reviewed (eg, preprints or Morbidity and Mortality Weekly Report publications), and one study came from a regulatory application. Three studies were randomised controlled trials¹⁹⁻²¹ and 15 were post-introduction observational studies (seven were test-negative design case-control studies, six were retrospective studies, and two were prospective cohort studies; table 1).10,22-35 Studies were done in Canada (one study), Finland (one study), Israel (one study), Qatar (one study), Spain (one study), Sweden (one study), the UK (two studies), the USA (eight studies), and in addition two multicountry clinical trials were carried out. The Canadian study included separate results for Quebec and British Columbia; therefore, the results for each province were considered separately for this review.31 Among these 18 studies, there were 78 vaccine-specific vaccine efficacy or effectiveness evaluations (Pfizer-BioNTech-Comirnaty, n=38; Moderna-mRNA-1273, n=23; Janssen-Ad26.COV2.S, n=9; and AstraZeneca-Vaxzevria, n=8).

Ten studies evaluated the vaccine efficacy or effectiveness over time for SARS-CoV-2 infection, among which were 26 vaccine-specific analyses (Pfizer-BioNTech-Comirnaty, n=13; Moderna-mRNA-1273, n=9; Janssen-Ad26.COV2.S, n=2; AstraZeneca-Vaxzevria, n=2; table 1). $^{10,22,23,26,28,31,33-35}$ Ten vaccine-specific analyses took place in single-variant settings (all delta settings), and 16 in mixed-variant settings. 18 vaccine-specific analyses included people of all ages and eight analyses were done among older people. Among the 26 vaccine-specific analyses of vaccine efficacy or effectiveness for SARS-CoV-2 infection, the majority (22 [85%] of 26) showed at least a 10.0 percentage point decrease from peak vaccine efficacy or effectiveness and ten (38%) analyses showed at least a 25.0 percentage point drop from peak efficacy or effectiveness (table 2). Declines in vaccine efficacy or effectiveness against infection were observed in both variant settings, in both age groups, and for all four vaccines (figure 2A, figure 2B). When combining all vaccine efficacy or effectiveness evaluations of SARS-CoV-2 infection, regardless of variant type, in the metaregression the vaccine efficacy or effectiveness decreased on average by 21.0 percentage points (95% CI 13.9-29.8) among people of all ages and by 20.7 percentage points $(10 \cdot 2 - 36 \cdot 6)$ among older people, between 1 month and 6 months after the final vaccine dose.

Six studies evaluated the vaccine efficacy or effectiveness over time for symptomatic COVID-19 disease, among which there were 16 vaccine-specific analyses (Pfizer–BioNTech-Comirnaty, n=6; Moderna-mRNA-1273, n=4; Janssen-Ad26.COV2.S, n=3; and AstraZeneca-Vaxzevria, n=3; table 1). 19-21.25.29,30 Five vaccine-specific

	Study design (variables controlled for in the vaccine efficacy and effectiveness estimates)	Vaccine	Age group	Disease outcome*	Variant to which vaccine efficacy or effectiveness estimates apply†	Time interval since final dose, days	Vaccine efficacy or effectiveness (95% CI)
Continued from previ	ious page)						
Andrews et al (UK) ²⁵	Test negative case-control study	Vaxzevria	≥16 years	Any symptomatic	Delta	14-69	66·7 (66·3 to 67·0)
	(age, sex, deprivation index, ethnic	(AstraZeneca)		disease		70-104	59·3 (58·8 to 59·9)
	group, care home residence, geographical region, calendar week,					105-139	52.6 (51.7 to 53.5)
	health and social care worker status,					>139	47·3 (45·0 to 49·6)
	and clinical risk group or a clinically		≥65 years	Any symptomatic	Delta	14-69	58·9 (54·8 to 62·6)
	vulnerable group)			disease		70-104	49·9 (45·4 to 54·0)
						105-139	43·3 (38·1 to 48·0)
						>139	36.6 (28.7 to 43.7)
			≥16 years	Severe disease	Delta	14-69	95·2 (94·6 to 95·6)
						70-104	91·4 (90·5 to 92·2)
						105-139	86-8 (85-1 to 88-4)
						>139	77.0 (70.3 to 82.3)
			≥65 years	Severe disease	Delta	14-69	92·2 (89·4 to 94·3)
						70-104	90·2 (87·8 to 92·2)
						105-139	85·4 (81·6 to 88·5)
						>139	76·3 (65·3 to 83·8)
		Pfizer-BioNTech	≥16 years	Any symptomatic	Delta	14-69	89·8 (89·6 to 90·0)
		(Comirnaty)		disease		70-104	80·3 (79·9 to 80·6)
						105-139	73·4 (72·9 to 73·9)
						>139	69·7 (68·7 to 70·5)
			≥65 years	Any symptomatic	Delta	14-69	80·1 (77·5 to 82·4)
				disease		70-104	69·1 (66·2 to 71·8)
						105-139	62·1 (58·6 to 65·4)
						>139	55·3 (50·2 to 60·0)
			≥16 years	Severe disease	Delta	14-69	98-4 (97-9 to 98-8)
			,			70-104	96·5 (95·9 to 97·1)
						105-139	94·4 (93·4 to 95·2)
						>139	92·7 (90·3 to 94·6)
			≥65 years	Severe disease	Delta	14-69	97·9 (95·9 to 99·0)
			3,			70-104	95·7 (94·3 to 96·8)
						105-139	93·0 (90·9 to 94·6)
						>139	90·7 (86·0 to 93·8)
ruxvoort et al	Test negative case-control study	Moderna	≥18 years	Any infection	Delta	14-60	94·1 (90·5 to 96·3)
JSA) ²⁶	(age, sex, race or ethnicity,	(mRNA-1273)	, , , , ,	,		61-90	88.7 (85.0 to 91.5)
	specimen collection date, smoking,					91-120	85·9 (81·1 to 89·5)
	comorbidities, frailty index, pregnancy, history of COVID-19,					121–150	77.0 (69.1 to 82.9)
	number of outpatient visits,					151-180	80·0 (70·2 to 86·6)
	catchment area, and specimen type)		≥65 years	Any infection	Delta	14-60	52·9 (0·0 to 86·6)
			5,000	,		61-90	85·7 (57·9 to 95·1)
						91-120	85.8 (68.9 to 93.5)
						121-150	62·3 (32·4 to 79·0)
						151-180	90·8 (25·6 to 98·9)
elf et al (USA) ²⁷	Test negative case-control study	Moderna	≥18 years	Severe disease	Mixture of variants	14-120	93 (90 to 95)
: ct ai (03A)	(age, sex, race or ethnicity,	(mRNA-1273)	210 years	Severe disease	WINTOIC OF VARIABLES	>120	93 (90 to 95) 92 (87 to 96)
	admission date, and region)	Pfizer-BioNTech	≥18 years	Severe disease	Mixture of variants	14-120	91 (88 to 93)
		(Comirnaty)	ETO YEARS	Severe disease	WINCOIC OF VARIABLES	>120	77 (67 to 84)
							ble 1 continues on next p

analyses took place in single-variant settings (four in delta settings and one in non-VOC settings), and 11 took place in mixed-variant settings. 11 vaccine-specific analyses

were done among people of all ages and five among older people. Among the 16 vaccine-specific analyses of vaccine efficacy or effectiveness for symptomatic disease, the

	Study design (variables controlled for in the vaccine efficacy and effectiveness estimates)	Vaccine	Age group	Disease outcome*	Variant to which vaccine efficacy or effectiveness estimates apply†	Time interval since final dose, days	Vaccine efficacy or effectiveness (95% CI)
(Continued from prev	vious page)						
Tartof et al (USA) ²⁸	Retrospective cohort (age, sex, race,	Pfizer-BioNTech	≥16 years	Any infection	Delta	37-66	88 (81 to 92)
	ethnicity, previous PCR positive test,	(Comirnaty)				67-96	78 (70 to 83)
	previous health-care use, comorbidities, influenza and					97-126	60 (48 to 69)
	pneumococcal vaccination status,					>126	53 (39 to 65)
	and deprivation index)		≥65 years	Any infection	Mixture of variants	37-66	79 (70 to 85)
						67-96	75 (65 to 83)
						97-126	56 (45 to 65)
						127-156	49 (41 to 57)
						>156	43 (30 to 54)
			≥16 years	Severe disease	Mixture of variants	37-66	89 (84 to 92)
						67-96	92 (89 to 95)
						97-126	93 (89 to 95)
						127-156	91 (87 to 93)
						>156	88 (82 to 92)
			≥65 years	Severe disease	Mixture of variants	37-66	88 (78 to 93)
						67-96	89 (78 to 94)
						97-126	86 (77 to 92)
						127-156	85 (77 to 90)
						>156	83 (69 to 90)
						(7	able 1 continues on next page)

majority (15 [94%] of 16) showed at least a 10.0 percentage point decrease from the peak vaccine efficacy or effectiveness and eight (50%) showed at least a 25.0 percentage point drop, all of which were in mixedvariant settings (table 2). Declines in vaccine efficacy or effectiveness against symptomatic disease were observed in both variant settings, in both age groups, and among all four vaccines (figure 2A, figure 2B). Of note, the one study that showed no decline in vaccine efficacy or effectiveness was the extended follow-up of the randomised controlled trial of the Moderna-mRNA-1273 vaccine during a period of non-VOC circulation in the USA.19 When combining all vaccine efficacy or effectiveness evaluations of symptomatic disease, regardless of variant type, in the meta-regression the vaccine efficacy or effectiveness decreased on average by 24.9 percentage points (95% CI 13.4-41.6) in people of all ages and by 32.0 percentage points (11.0-69.0) in older people, between 1 month and 6 months after the final vaccine dose.

12 studies evaluated the vaccine efficacy or effectiveness over time for severe COVID-19 disease, among which there were 36 vaccine-specific analyses (Pfizer–BioNTech-Comirnaty, n=19; Moderna-mRNA-1273, n=10; Janssen-Ad26.COV2.S, n=4; AstraZeneca-Vaxzevria, n=3; table 1). 10.21.22.24.25.27-29.31-34 13 vaccine-specific analyses took place in single-variant settings (11 in delta settings and two in Alpha settings), and 23 analyses took place in mixed-variant settings. 22 vaccine-specific analyses were done among people of all ages and 14 among older

people. Among the 36 vaccine-specific analyses of vaccine efficacy or effectiveness for severe disease, 17 (47%) showed at least a 10.0 percentage point decrease from the peak vaccine efficacy or effectiveness (table 2). Four (11%) vaccine-specific analyses showed at least a 25.0 percentage point decrease in vaccine efficacy or effectiveness; two analyses from one study in Qatar for Pfizer-BioNTech-Comirnaty and the other two analyses from a study in the USA for Janssen-Ad26.COV2.S.^{22,29} In both studies, the decrease of at least 25.0 percentage points in vaccine efficacy or effectiveness was observed among both age categories in mixed-variant settings, with wide 95% CIs for the lowest vaccine efficacy or effectiveness estimates. Seven (19%) vaccine-specific analyses (from five studies) showed a decrease in estimates of absolute vaccine efficacy or effectiveness against severe disease to less than 70% at a single timepoint in follow-up (Pfizer-BioNTech-Comirnaty, n=3; and Ad26.COV2.S, n=4; figure 2A, figure 2B). 21,22,27,32,33 When combining all vaccine efficacy or effectiveness evaluations of severe disease, regardless of variant type, in the meta-regression the vaccine efficacy or effectiveness decreased on average by 10.0 percentage points (95% CI 6·1-15·4) among people of all ages and by 9.5 percentage points (5.7-14.6) among older people between 1 month and 6 months after the final vaccine

In the analysis of delta breakthrough infections, we found seven studies through the search strategy, and one study through searching regulatory applications; one

	Study design (variables controlled for in the vaccine efficacy and effectiveness estimates)	Vaccine	Age group	Disease outcome*	Variant to which vaccine efficacy or effectiveness estimates apply†	Time interval since final dose, days	Vaccine efficacy or effectiveness (95% CI)
Continued from pr	evious page)						
in et al (USA) ²⁹	Retrospective cohort (age, sex, race	Janssen (Ad26.	≥12 years		Mixture of variants	31-60	71·4 (68·3 to 74·2)
	or ethnicity, geographical region, and county-level vaccination rate)	COV2.S)		disease		61-90	71·1 (68·2 to 73·6)
	and county-level vaccination rate)					91-120	61.8 (59.3 to 64.1)
						121-150	59·4 (57·2 to 64·5)
						151-180	64·0 (60·3 to 67·4)
			≥65 years		Mixture of variants	31-60	73·1 (61·6 to 81·2)
				disease		61-90	63·4 (50·7 to 72·9)
						91-120	51·9 (40·7 to 61·0)
						121-150	44·5 (34·4 to 53·1)
						151-180	43·3 (25·6 to 56·8)
			≥12 years	Severe disease	Mixture of variants	31-60	88.6 (76.4 to 94.5)
						61-90	89.0 (76.0 to 94.9)
						91–120	78·5 (63·6 to 87·3)
						121-150	88·1 (78·3 to 93·5)
						151-180	51·7 (-19·7 to 80·5)
			≥65 years	Severe disease	Mixture of variants	31-60	82·9 (49·3 to 94·3)
						61-90	89·4 (61·3 to 97·1)
						91-120	64·9 (26·1 to 83·4)
						121-150	78·4 (53·2 to 90·0)
						151-180	4·6 (-175·5 to 66·9
		Moderna	≥12 years	, , ,	Mixture of variants	31-60	92·5 (91·9 to 93·1)
		(mRNA-1273)		disease		61-90	91·5 (90·9 to 92·0)
						91–120	87-6 (87-1 to 88-2)
						121-150	83·4 (82·7 to 84·1)
						151-180	80·3 (79·3 to 81·2)
						181-210	77-8 (75-9 to 79-6)
			≥65 years		Mixture of variants	31-60	90·2 (88·5 to 91·6)
				disease		61-90	89.8 (88.1 to 91.3)
						91–120	83·0 (81·2 to 84·7)
						121-150	79·5 (78·0 to 80·8)
						151-180	75·4 (73·8 to 77·0)
						181-210	67·0 (62·6 to 70·8)
			≥12 years and	Severe disease	Mixture of variants	31-60	94·5 (92·0 to 96·3)
			≥65 years			61-90	96-4 (94-6 to 97-6)
						91-120	94·5 (92·4 to 96·0)
						121-150	93·2 (91·1 to 94·8)
						151-180	91·4 (88·4 to 93·6)
						181-210	91.8 (83.4 to 95.9)
				Severe disease	Mixture of variants	31-60	91.6 (87.2 to 94.5)
						61-90	95.0 (91.8 to 97.0)
						91–120	91·4 (87·5 to 94·0)
						121-150	90·0 (86·8 to 92·4)
						151-180	89.6 (85.7 to 92.5)
						181-210	87·6 (73·9 to 94·1)
						(Ta	ble 1 continues on next p

study was excluded because it combined the results of several vaccines, leaving seven studies for final inclusion (figure 1 and table 3). One study had low overall risk of bias, two studies had moderate risk, and four studies had serious risk (appendix p 16). In two clinical trials,

people who were initially randomly assigned to study vaccine had an increased rate of breakthrough symptomatic COVID-19 disease during the period of July, 2021, to August, 2021, when the delta variant was pre-dominant, compared with those who initially

	Study design (variables controlled for in the vaccine efficacy and effectiveness estimates)	Vaccine	Age group	Disease outcome*	Variant to which vaccine efficacy or effectiveness estimates apply†	Time interval since final dose, days	Vaccine efficacy or effectiveness (95% CI)
(Continued from pre	evious page)						
Lin et al (USA) ²⁹	Retrospective cohort (age, sex, race	Pfizer-BioNTech	≥12 years		Mixture of variants	7-36	94·5 (94·1 to 94·9)
	or ethnicity, geographical region,	(Comirnaty)		disease		37-66	88-2 (87-5 to 88-8)
	and county-level vaccination rate)					67-96	84·1 (83·4 to 84·7)
						97-126	80-4 (79-8 to 81-0)
						127-156	75·9 (75·1 to 76·7)
						157-186	66.6 (65.2 to 67.8)
						187-216	67·8 (65·9 to 69·7)
			≥65 years		Mixture of variants	7-36	92·7 (91·5 to 93·8)
				disease		37-66	87.6 (85.6 to 89.2)
						67-96	85·2 (83·2 to 87·0)
						97-126	74·3 (72·0 to 76·4)
						127-156	66·7 (64·6 to 68·6)
						157-186	57·4 (55·0 to 59·7)
						187-216	60·1 (55·3 to 64·4)
			≥12 years	Severe disease	Overall	7-36	96·2 (94·4 to 97·4)
						37-66	93·8 (91·1 to 95·6)
						67-96	95·2 (93·2 to 96·6)
						97-126	91·4 (88·9 to 93·4)
						127-156	89·5 (86·6 to 91·7)
						157-186	86·6 (82·9 to 89·5)
						187-216	88-4 (80-0 to 93-2)
			≥65 years	Severe disease	Overall	7-36	95·7 (93·2 to 97·3)
						37-66	90·2 (85·5 to 93·4)
						67-96	91·0 (86·7 to 94·0)
						97-126	85·1 (79·8 to 89·0)
						127-156	86·5 (82·4 to 89·6)
						157-186	82·1 (76·7 to 86·2)
						187-216	81·4 (65·1 to 90·1)
ordstrom et al	Retrospective cohort (age, sex, date	Vaxzevria	≥16 years		Mixture of variants	31-60	49 (28 to 64)
Sweden)30	of second dose, homemaker service, place of birth, education, and	(AstraZeneca)		disease		61–120	41 (29 to 51)
	comorbidities)					>120	19 (-97 to 28)
		Moderna	≥16 years		Mixture of variants	31-60	93 (90 to 94)
		(mRNA-1273)		disease		61–120	85 (82 to 88)
						121-180	71 (56 to 81)
						>180	59 (18 to 79)
		Pfizer-BioNTech	≥16 years		Mixture of variants	31-60	89 (88 to 90)
		(Comirnaty)		disease		61–120	85 (84 to 85)
						121-180	47 (39 to 55)
						181-210	29 (15 to 42)
						>210	23 (-2 to 41)
						(Ta	able 1 continues on next pa

received placebo and later crossed over to receive the actual COVID-19 vaccine. This increased rate was 1.76 times (95% CI 1.13-2.76) higher for Pfizer–BioNTech-Comirnaty and 1.57 times (1.21-2.04) higher for Moderna-mRNA-1273 (figure 3). Four observational studies in Israel of Pfizer–BioNTech-Comirnaty measured incidence after June, 2021, when delta was the predominant variant. In Israel of Pfizer–BioNTech-delta was the predominant variant.

found risk of breakthrough infections that were higher among at least one cohort of people who were vaccinated further back in time than more recently vaccinated people, with increased risk of breakthrough infections ranging from $1\cdot37$ times (95% CI $1\cdot02-1\cdot82)^{16}$ to $2\cdot82$ times (2·07–3·85) higher. A study from the USA found a higher risk of breakthrough infections among people aged 65 years or older vaccinated further back in time

	Study design (variables controlled for in the vaccine efficacy and effectiveness estimates)	Vaccine	Age group	Disease outcome*	Variant to which vaccine efficacy or effectiveness estimates apply†	Time interval since final dose, days	Vaccine efficacy or effectiveness (95% CI)
(Continued from pr	revious page)						
Skowronski	Test negative case-control study	Moderna	≥18 years	Any infection	Delta	28-55	92 (91 to 93)
et al (Canada)³¹	(age, sex, week of analysis period, and region)	(mRNA-1273)				56-83	91 (89 to 92)
	and region)					84-111	88 (86 to 90)
						112-139	87 (81 to 91)
						140-167	91 (81 to 95)
						>167	85 (61 to 95)
			≥70 years	Any infection	Mixture of variants	28-55	90 (80 to 95)
						56-83	89 (83 to 93)
						84-111	85 (78 to 90)
						112-139	90 (67 to 97)
						>139	90 (59 to 98)
			≥18 years	Severe disease	Delta	28-55	98 (93 to 100)
						56-83	98 (95 to 99)
						84-111	99 (94 to 100)
						112-139	92 (66 to 98)
			≥70 years	Severe disease	Mixture of variants	28-55	97 (81 to 100)
						56-83	
						84-111	
						112-139	93 (45 to 99)
		Pfizer-BioNTech	≥18 years	Any infection	Delta	28-55	90 (89 to 91)
		(Comirnaty)				56-83	88 (87 to 89)
						84-111	85 (84 to 86)
						112-139	89 (87 to 90)
						140-167	92 (89 to 94)
						168-195	76 (57 to 87)
						>195	76 (48 to 88)
			≥70 years	Any infection	Mixture of variants	28-55	84 (78 to 88)
						56-83	88 (85 to 90)
						84-111	82 (77 to 85)
						112-139	80 (69 to 87)
						>139	68 (40 to 83)
			≥18 years	Severe disease	Delta	28-55	99 (97 to 99)
			•			56-83	98 (97 to 99)
						84-111	95 (93 to 97)
						112-139	97 (92 to 99)
						140-167	98 (87 to 100)
			≥70 years	Severe disease	Mixture of variants	28-55	94 (88 to 97)
			•			56-83	95 (93 to 97)
						84-111	94 (91 to 96)
						112-139	94 (84 to 98)
							able 1 continues on next page

for Pfizer–BioNTech-Comirnaty (incidence risk ratio 1·62, 95% CI 1·51–1·73) and Moderna-mRNA-1273 vaccines (incidence risk ratio 1·67, 1·52–1·84). Two studies evaluated breakthrough severe infections; one study in Israel had a maximum of 3·25 times (95% CI 1·73–6·09) increased risk of breakthrough severe infections among people aged 60 years or older, vaccinated with Pfizer–BioNTech-Comirnaty further

back in time, and one study in the USA had a maximum of $1\cdot38$ times ($1\cdot18-1\cdot62$) increased risk of breakthrough infections among people aged 65 years and older who were hospitalised and vaccinated with Pfizer–BioNTech-Comirnaty further back in time. ^{10,38}

Among the 18 included studies, three had low overall risk of bias, eight had moderate risk, and seven had serious risk (appendix p 16). The major domain of bias was incomplete

	Study design (variables controlled for in the vaccine efficacy and effectiveness estimates)	Vaccine	Age group	Disease outcome*	Variant to which vaccine efficacy or effectiveness estimates apply†	Time interva since final dose, days	I Vaccine efficacy or effectiveness (95% CI)
Continued from previ	ous page)						
kowronski	Test negative case-control study	Moderna	≥18 years	Any infection	Delta	28-55	94 (93 to 95)
t al (Canada)³¹	(age, sex, week of analysis period, and region)	(mRNA-1273)				56-83	91 (90 to 93)
	and region)					84-111	88 (86 to 90)
						112-139	83 (76 to 88)
						140-167	89 (76 to 95)
						>167	80 (73 to 85)
			≥70 years	Any infection	Mixture of variants	28-55	96 (91 to 98)
						56-83	94 (92 to 96)
						84-111	93 (90 to 95)
						112-139	85 (75 to 91)
						>139	72 (51 to 84)
			≥18 years	Severe disease	Delta	28-55	99 (96 to 100)
						56-83	98 (95 to 99)
						84-111	96 (92 to 98)
						112-139	84 (63 to 93)
			≥70 years	Severe disease	Mixture of variants	28-55	
						56-83	98 (95 to 99)
						84-111	96 (92 to 98)
						112-139	81 (56 to 92)
		Pfizer-BioNTech	≥18 years	Any infection	Delta	28-55	92 (92 to 93)
		(Comirnaty)	, , , , ,	,		56-83	90 (90 to 91)
						84-111	89 (88 to 90)
						112–139	86 (81 to 89)
						140-167	77 (67 to 84)
						168-195	83 (79 to 86)
						>195	80 (76 to 84
			≥70 years	Any infection	Mixture of variants	28-55	91 (88 to 93)
			_, o , ca.s	7.1.19 11.1000.1011	Windle of Variables	56-83	91 (89 to 92)
						84-111	91 (89 to 92)
						112-139	91 (86 to 94)
							72 (54 to 83)
			- 10 years	Severe disease	Delta	>139 28-55	99 (98 to 99)
			≥18 years	Severe disease	DCILA	56-83	98 (97 to 98)
						84-111	97 (96 to 98)
							98 (88 to 100)
						112-139 140-167	,
						>167	92 (41 to 99) 98 (91 to 99)
			>70 years	Severe disease	Mixture of variants	28-55	
			≥70 years	Severe disease	WITATORE OF VARIABLES	28-55 56-83	96 (93 to 98)
							97 (96 to 98)
						84-111	96 (94 to 97)
						112-139	96 (89 to 99)
6 1 1 1 1 1 1 1 1 1 1 1 1 1 1 1 1 1 1 1			40	c ''		>139	98 (83 to 100)
nforde et al (USA) ³²	Test negative case-control study (age, sex, admission date, and race	Moderna (mRNA-1273)	≥18 years	Severe disease	Mixture of variants	14-120	91 (87 to 93)
	or ethnicity)		40	· ''	Mr. C. C.	>120	85 (77 to 91)
		Pfizer-BioNTech (Comirnaty)	≥18 years	Severe disease	Mixture of variants	14–120 >120	85 (82 to 88) 64 (51 to 73)

adjustment for confounders. Several particular biases can influence the results when assessing the duration of vaccine efficacy or effectiveness over time (table 4).

Discussion

We showed that the decline in vaccine efficacy or effectiveness against severe COVID-19 disease with time

	Study design (variables controlled for in the vaccine efficacy and effectiveness estimates)	Vaccine	Age group	Disease outcome*	Variant to which vaccine efficacy or effectiveness estimates apply†	Time interval since final dose, days	Vaccine efficacy or effectiveness (95% CI)
(Continued from pre	evious page)						
Irizarry et al	Retrospective cohort (age, sex, and	Janssen (Ad26.	≥18 years	Any infection	Mixture of variants	Day 14	62 (54 to 68)
(Puerto Rico and USA) ³³	time-varying incidence rates)	COV2.S)				Day 172	36 (30 to 42)
USA) ²⁵			≥18 years	Severe disease	Mixture of variants	Day 14	81 (60 to 91)
						Day 172	67 (53 to 76)
		Moderna	≥18 years	Any infection	Mixture of variants	Day 14	90 (88 to 91)
		(mRNA-1273)				Day 144	73 (70 to 76)
			≥18 years	Severe disease	Mixture of variants	Day 14	95 (89 to 97)
						Day 144	90 (84 to 94)
		Pfizer-BioNTech	≥12 years	Any infection	Mixture of variants	Day 14	87 (85 to 89)
		(Comirnaty)				Day 151	57 (53 to 60)
			≥12 years	Severe disease	Mixture of variants	Day 14	92 (85 to 95)
						Day 151	80 (73 to 85)
Poukka et al	Retrospective cohort (age, sex,	Vaxzevria	18-69 years	Any infection	Delta‡	14-90	88 (71 to 95)
Finland) ³⁴	presence of medical conditions predisposing to severe COVID-19,	(AstraZeneca)				91–180	62 (177 to 95)
	and residence in the most affected		18-69 years	Severe disease	Delta‡	14-90	100 (25 to 100)¶
	district)					91–180	81 (9 to 96)
		Moderna	17-69 years	Any infection	Mixture of variants	14-90	84 (68 to 92)
		(mRNA-1273)				91–180	69 (124 to 96)
		Pfizer-BioNTech	17-69 years	Any infection	Mixture of variants	14-90	83 (80 to 85)
		(Comirnaty)				91–180	63 (56 to 69)
						>180	55 (45 to 64)
			17-69 years	Severe disease	Mixture of variants	14-90	99 (97 to 100)
						91–180	98 (91 to 99))
						>180	98 (89 to 100)
Hall et al (UK)35	Prospective cohort (age, gender,	Vaxzevria	≥18 years	Any infection	Mixture of variants	14-73	49 (16 to 69)
	ethnicity, comorbidities, workplace setting, contact with COVID-19	(AstraZeneca)				74-133	47 (26 to 63)
	patients, region, time since					>133	51 (18 to 71)
	vaccination, and previous infection	Pfizer-BioNTech	≥18 years	Any infection	Mixture of variants	14-73	81 (68 to 89)
	status)	(Comirnaty)				74-133	65 (56 to 73)
						134-193	67 (58 to 75)
						>193	43 (17 to 61)

*For each study, definitions for symptomatic and severe disease are included in the appendix (pp 19–20). †On the basis of sequencing or genotyping unless otherwise noted. ‡Vaccine efficacy or effectiveness was assessed during the period of variant predominance as determined by background surveillance; sequencing to determine specific variants was not performed on individual study cases. \$Time intervals correspond to the following periods in publication: May and April, late March, early March, late February, early February, and late January (for any infection) and May and April, late March, early March and late February, early February and late January (for severe disease). Intervals represent the full range of possible durations an individual could have been fully vaccinated on the basis of the period of vaccination and dates of testing.

¶95% CIs were not provided in the publication because there were no COVID-19 cases in the vaccinated group. The lower limit of the 95% CI was calculated for the purpose of this review to allow for inclusion in the meta-regression. The methods are described in the appendix (pp 13–14). |[Estimates include 99% CIs as reported in the publication.

Table 1: Characteristics and results of included vaccine efficacy and effectiveness studies

since vaccination was less than that for SARS-CoV-2 infection and symptomatic COVID-19 disease. In most studies, the vaccine efficacy or effectiveness against severe disease remained high (\geq 70%) for up to 6 months after vaccination for all four vaccines that we evaluated (and mostly \geq 80% for the two mRNA vaccines). Nonetheless, by 6 months there was a drop in vaccine efficacy or effectiveness for severe disease of a mean of 9.5–10.0 percentage points, including among older people. This smaller decrease in vaccine efficacy or effectiveness for severe disease is reassuring given that prevention of severe disease and death remains the primary objective of COVID-19 vaccination. By contrast,

most studies showed a notable decrease in vaccine efficacy or effectiveness by 6 months after vaccination for SARS-CoV-2 infection (a decrease of 21 percentage points) and all symptomatic COVID-19 disease (a decrease of 25–32 percentage points). However, the data were heterogenous, with some studies showing minimal decrease in vaccine efficacy or effectiveness over time and others showing substantial decrease (ie, \geq 25 percentage points).

A decrease in the vaccine efficacy or effectiveness over time has three potential explanations: the decrease can reflect lower vaccine efficacy or effectiveness against a new variant; true waning immunity caused by loss of

	Number of vaccine-specific analyses (number of studies)*	Vaccines evaluated	Percentage decrease fro vaccine effic effectivenes	m peak acy or	Decrease in percentage 1 month to 6 months		ccine efficacy or effecti se (95% CI)†	veness from
			≥10%	≥25%	Stratified by variant context	p value	Combined variant contexts	p value
SARS-CoV-2 infection								
All ages								
Single or non-VOC	Eight analyses (six studies)	Pfizer-BioNTech (Comirnaty; n=4), Moderna (mRNA-1273; n=3), and AstraZeneca (Vaxzevria; n=1)	7 (88%)	3 (38%)	18·0 (8·0 to 33·9)	p=0·0008	21·0 (13·9 to 29·8)	p<0·0001
Mixture of variants	Ten analyses (four studies)	Pfizer-BioNTech (Comirnaty; n=4), Moderna (mRNA-1273; n=3), Janssen (Ad26.COV2.5; n=2), and AstraZeneca (Vaxzevria; n=1)	8 (80%)	4 (40%)	23·3 (12·1 to 38·1)	p=0·0003		
Older adults‡								
Single or non-VOC	Two analyses (two studies)	Pfizer-BioNTech (Comirnaty; n=1) and Moderna (mRNA-1273; n=1)	2 (100%)	1 (50%)	30·9 (-8·8 to 100)§	p=0·13	20·7 (10·2 to 36·6)	p=0-0004
Mixture of variants	Six analyses (four studies)	Pfizer-BioNTech (Comirnaty; n=4) and Moderna (mRNA-1273; n=2)	5 (83%)	2 (33%)	18·1 (7·5 to 35·1)	p=0·003		
COVID-19 symptomat	ic disease							
All ages								
Single or non-VOC	Three analyses (two studies)	Pfizer-BioNTech (Comirnaty; n=1), Moderna (mRNA-1273; n=1), and AstraZeneca (Vaxzevria; n=1)	2 (66%)	0	22·2 (-7·0 to 100)§	p=0·12	24·9 (13·4 to 41·6)	p<0.0001
Mixture of variants	Eight analyses (four studies)	Pfizer-BioNTech (Comirnaty; n=3), Moderna (mRNA-1273; n=2), AstraZeneca (Vaxzevria; n=1), and Janssen (Ad26.COV2.S; n=2)	8 (100%)	5 (63%)	27·8 (13·0 to 51·5)	p=0·0005		
Older adults‡								
Single or non-VOC	Two analyses (one study)	Pfizer-BioNTech (Comirnaty; n=1) and AstraZeneca (Vaxzevria; n=1)	2 (100%)	0	27·1 (-20·1 to 100)§	p=0·14	32·0 (11·0 to 69·0)	p=0-006
Mixture of variants	Three analyses (one study)	Pfizer-BioNTech (Comirnaty; n=1), Moderna (mRNA-1273; n=1), and Janssen (Ad26.COV2.S; n=1)	3 (100%)	3 (100%)	36·1 (16·3 to 70·5)	p=0·008		
COVID-19 severe disea	se							
All ages								
Single or non-VOC	Eight analyses (five studies)	Pfizer-BioNTech (Comirnaty; n=4), Moderna (mRNA-1273; n=2), and AstraZeneca (Vaxzevria; n=2)	3 (38%)	0	7·8 (5·3 to 11·1)	p<0·0001	10·0 (6·1 to 15·4)	p<0.0001
Mixture of variants	14 analyses (seven studies)	Pfizer-BioNTech (Comirnaty; n=7), Moderna (mRNA-1273; n=4), and Janssen (Ad26.COV2.S; n=3)	8 (57%)	2 (14%)	9·9 (4·8 to 17·1)	p=0·0001		
Older adults‡								
Single or non-VOC	Five analyses (three studies)	Pfizer-BioNTech (Comirnaty; n=3), Moderna (mRNA-1273; n=1), and AstraZeneca (Vaxzevria; n=1)	2 (40%)	0	11·8 (3·4 to 28·1)	p=0·008	9·5 (5·7 to 14·6)	p<0.0001
Mixture of variants	Nine analyses (five studies)	Pfizer-BioNTech (Comirnaty; n=5), Moderna (mRNA-1273; n=3), and Janssen (Ad26.COV2.S; n=1)	4 (44%)	2 (22%)	7·7 (2·7 to 15·8)	p=0·0032		

Table 2: Assessment and meta-regression on the duration of vaccine efficacy and effectiveness

vaccine-induced immunological protection; or bias. We showed that vaccine efficacy or effectiveness decreased over time when restricting analysis to a single variant. This finding was reinforced by our second analysis of breakthrough infections with the delta variant that showed higher breakthrough risk with longer times

since vaccination. Together these findings suggest that the decrease in vaccine efficacy or effectiveness over time was likely not caused, for the most part, by the temporal increase in prevalence of the delta variant.

Waning vaccine efficacy or effectiveness is a plausible explanation for the decrease in vaccine efficacy or

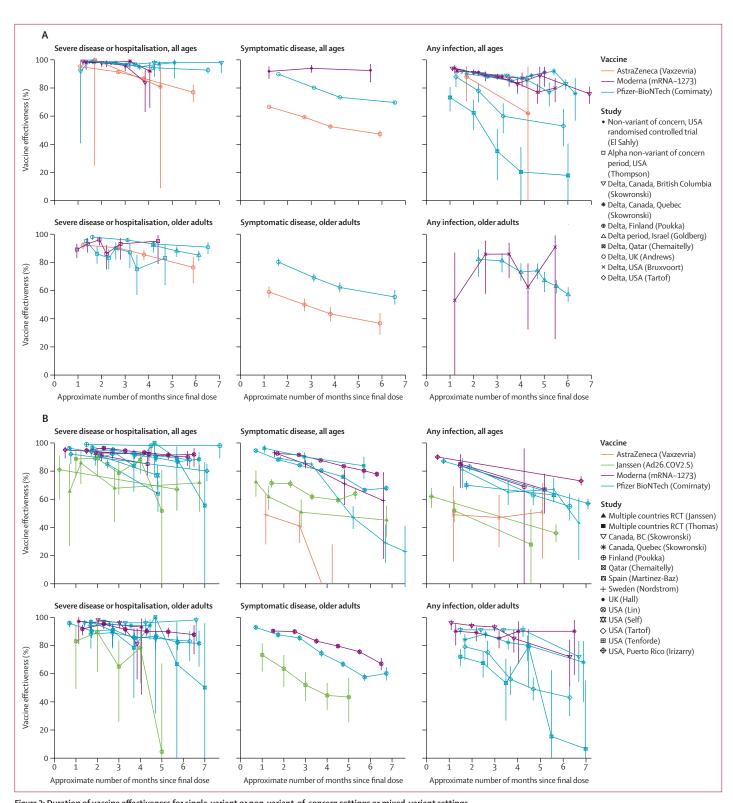


Figure 2: Duration of vaccine effectiveness for single-variant or non-variant-of-concern settings or mixed-variant settings

Duration of vaccine effectiveness for single-variant or non-variant-of-concern settings (A) or mixed-variant settings (B). The lower bound of 95% Cls when vaccine efficacy or effectiveness is equal to 100% were undefined in manuscripts (n=1 in panel A and n=2 in panel B), and are shown here approximated (appendix pp 13–14).

	Study design	Study population (number analysed)	Testing period Vaccine	Vaccine	Age group	Disease outcome	Days since final dose	Number of cases	Total number of persons or persons or persons	Risk or rate* per 1000	Risk ratio, rate ratio, or odds ratio (95% CI)
Goldberg et al (Israel)10	Retrospective	936 711 vaccinated	July 11, 2021,	Pfizer-BioNTech	≥60 years	Any infection	41-121†	51	40111	1.27	1.00 (ref)
	cohort	Israeli residents aqed ≥60 years	to July 31, 2021	(Comirnaty)			102-137†	105	62317	1.68	1.33 (0.95-1.85)
							128-152†	107	61886	1.73	1.36 (0.97–1.90)
							133-166†	148	67 0 2 8	2.21	1.74 (1.26–2.39
							147-180†	973	358 592	2.71	2.13 (1.61–2.83)
							161-196†	2348	206990	3.32	2.61 (1.98-3.45)
						Severe disease	41-137‡	10	102428	0.10	1.00 (ref)
							118-166#	56	128914	0.20	2.07 (1.00-4.28)
							147-196#	338	1065582	0.32	3.25 (1.73–6.09)
Kertes et al (Israel) ¹⁶	Retrospective	1423098	June 9, 2021,	Pfizer-BioNTech	≥16 years	Any infection	9-139	:	601867	:	1.00 (ref)
	cohort	vaccinated members of the Maccabi health-care system, aged ≥16 years	to July 18, 2021	(Comirnaty)			101–198	:	821231	:	1.61 (1.45-1.79)§
Israel et al (Israel)"	Retrospective cohort	33 993 vaccinated members of Leumit Health Services,	May 15, 2021, to July 26, 2021	Pfizer-BioNTech (Comirnaty)	≥18 years	Any infection	21-89	6320 (across all intervals)	37 920 (across all intervals)	:	1.00 (ref)
		aged ≥18 years					90-119			:	2.37 (1.67–3.36)§
							120-149			:	2.66 (1.94-3.66)§
							150-179			:	2.82 (2.07-3.84)§
							≥180			:	2.82 (2.07-3.85)§
Mizrahi et al (Israel) ¹⁸	Retrospective	1352444	June 1, 2021, to	Pfizer-BioNTech	≥16 years	Any infection	₩68-09	9/	44734	:	1.00 (ref)
	cohort	vaccinated	July 27, 2021	(Comirnaty)			90-119¶	858	371929	:	1.37 (1.02-1.82)§
		Maccabi Healthcare					120-149¶	1550	460500	:	2.00 (1.51-2.64)§
		Services, aged ≥16 years					150-179¶	1736	475281	:	2.26 (1.70–3.01)§
Baden et al (USA)⁵⁵	Randomised	26177 vaccinated	July 1, 2021, to	Moderna	≥18 years	Any symptomatic	180-239	88	1796 person-years	49.0	1.00 (ref)
	controlled trial crossover	participants, aged >18 years	Aug 27, 2021	(mRNA-1273)		disease	330-389	162	2102 person-years	77.1	1.57 (1.21–2.04)
										(Table 3 cor	(Table 3 continues on next page)

	Study design	Study design Study population (number analysed)	Testing period Vaccine	Vaccine	Age group	Age group Disease outcome	Days since final dose	Number of cases	Number of Total number of cases persons or person-	Risk or rate* per 1000	Risk ratio, rate ratio, or odds ratio (95% CI)
(Continued from previous page)	ıge)										
Pfizer VRBPAC report (several countries)™	Randomised controlled trial	36442 vaccinated	July 1, 2021, to Aug 31, 2021	Pfizer-BioNTech (Comirnaty)	≥18 years	Any symptomatic disease	<120	26	598 person-years	43.510	1.00 (ref)
	crossover	≥18 years					121–1/9 180–239	108	2019 person-years 327 person-years	53·502 58·117	1.23 (0.80–1.89) 1.34 (0.74–2.41)
							240-299	73	951 person-years	76-733	1.76 (1.13–2.76)
							≥300	98	1282 person-years	67.082	1.54 (1.00-2.39)
Rosenberg et al (USA)38	Prospective	6394228	May 1, 2021, to	Janssen (Ad26.	≥65 years	Any infection	1-149**	405	65182	6.21	1.00 (ref)
	cohort	vaccinated residents	Sept 3, 2021	COV2.5)			31-180**	342	49 109	96-9	1.12 (0.97-1.29)
		of frew rolk state, aged ≥18 years and			≥65 years	Hospitalisation	1-149**	141	65182	2.16	1.00 (ref)
		2123651 residents					31-180**	87	49 109	1.77	0.82 (0.63-1.07)
		aged ≥65 years		Moderna	≥65 years	Any infection	1-149**	1189	437 431	2.72	1.00 (ref)
				(mRNA-1273)			31-180**	1439	426802	3.37	1.24 (1.15-1.34)
							62-239**	644	141769	4-45	1.67 (1.52-1.84)
					≥65 years	Hospitalisation	1-149**	238	437 431	0.54	1.00 (ref)
							31-180**	216	426802	0.51	0.92 (0.77-1.12)
							62-239**	68	141769	0.63	1.15 (0.90-1.47)
				Pfizer-BioNTech	≥65 years	Any infection	1-149**	1898	427 979	4-43	1.00 (ref)
				(Comirnaty)			31-180**	1961	343396	5.71	1.29 (1.21–1.37)
							62-239**	1411	196 823	7.17	1.62 (1.51–1.73)
					≥65 years	Hospitalisation	1-149**	391	427 979	0.91	1.00 (ref)
							31-180**	329	343 396	0.95	1.05 (0.91-1.21)
							62-239**	248	196 823	1.26	1.38 (1.18-1.62)

sex, socioeconomic status, and comorbid conditions. For Mizrahi and colleagues, odds ratios were adjusted for comorbidities after matching for age group, sex, city of residence, and socioeconomic status. ¶60-89 days, 120-149 days, 120-149 days, and 150-179 days corresponds to the study period of Dec 29, 2020, to Apri30, 2021 (open-label phase); 330-389 days corresponds to the study period of July 27, groups vaccinated in May, April, and late March, in early March and late February, and in early February and late January, as noted in the publication. May and April groups were combined for the purpose of this analysis. ‡Time intervals correspond with groups vaccinated in May, April, and late March, in early March and late February, and in early February, and late January, as noted in the publication. May and April groups were combined for the purpose of this analysis. S. Agiusted odds ratios from publications. For Kertes and colleagues, odds to the groups vaccinated in May, April, and late March, early March and late February, and early February and late Jebruary. Groups were combined for the purpose of this analysis. S. Agiusted odds ratios from publications. For Kertes and colleagues, odds *Person-time and person counts as denominators allowed us to cakulate rate ratios and risk ratios, respectively, Rates from crossover studies of randomised controlled trials are those presented in publications; all other risks are crude ratios calculated ratios were adjusted for age group, socioeconomic status, and presence of chronic illnesses (heart disease, hypertension, diabetes, chronic kidhey disease, and immunosuppressive disorder). For Israel and colleagues, odds ratios were adjusted for age, from the raw data for the purpose of this analysis, with the exception of Kertes and colleagues, session and colleagues, and Mizrahi colleagues, frow thich adjusted odds ratios were available and are included in the table. †Time intervals correspond to Dec 16, 2020 (masked phase). **1-149 days, 31-180 days, and 62-239 days correspond to people vaccinated in April, March, and January and February, respectively, as noted in the publication.

Table 3: Characteristics of SARS-CoV-2 breakthrough infection studies during periods of delta predominance

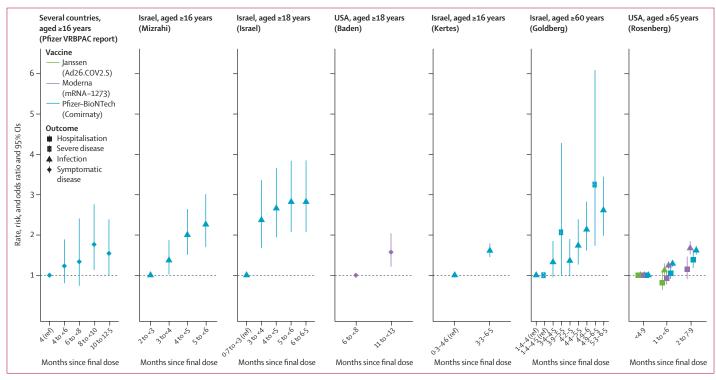


Figure 3: Rate, risk, and odds ratios of COVID-19 breakthrough cases caused by the delta variant by time of vaccination X axis values overlap because of data availability in cited references.

effectiveness against infection and disease. The finding is consistent with immunological data showing that over time, amounts of most vaccine-derived antibodies, including those that neutralise the virus, decline.^{39,40} Yet, because the immune system forms memory cells that can be activated upon exposure to a virus and includes cellular immunity, it is not clear whether this observed antibody decay results in diminished vaccine efficacy or effectiveness, and if so, over what timeframe and against which outcomes. Nevertheless, further support for possible waning immunity comes from evidence showing that after giving a booster dose the vaccine efficacy or effectiveness increases compared with people who had only received the primary vaccine series. 41,42 Moreover, it has been shown that with increasing time since full vaccination, the viral load of breakthrough infections increases, but becomes lower again soon after booster vaccination.43 We did not see an obvious difference in the magnitude or timing of decrease in vaccine efficacy or effectiveness between people of all ages and older people in the meta-regression, although the number of studies was probably too low to make definitive conclusions. A study from the UK showed that decreases in vaccine efficacy or effectiveness seemed to occur more among clinically extremely vulnerable older people.25

Although waning immunity is consistent with the data, we cannot exclude the possibility that the observed decrease in vaccine efficacy or effectiveness over time was caused, either partly or wholly, by biases. An underlying assumption of observational studies is that people who are unvaccinated should be at the same risk of exposure to SARS-CoV-2 as those who are vaccinated in the same population. At high vaccine coverage, this assumption might no longer apply, given that people who remain unvaccinated either choose to remain unvaccinated or are unable to get vaccinated for reasons that might be associated with a differential risk of COVID-19 compared with the general population.30,44-46 Although some differences can be identified and adjusted for in the analysis (eg, age and demographic group), others might be less obvious, harder to measure and adjust for, and could lead to underestimation of true vaccine efficacy or effectiveness over time (eg, clinically extremely vulnerable status).25 The expected bias based on the magnitude and direction of the differential risk of COVID-19 among people who are unvaccinated showed that confounding is more important when the true vaccine efficacy or effectiveness is not as high (appendix p 17); this finding implies that confounding by risk among the unvaccinated group is accentuated when the vaccine has lower initial efficacy and when the true vaccine effectiveness has become lower over time.

Several other potential biases in assessing the duration of vaccine efficacy or effectiveness over time can occur. Some important biases that could result in an overestimation of decreases in vaccine efficacy or

	Examples	How to minimise bias
People who are unvaccinated have a differential risk of exposure as coverage plateaus at a high level	Demographic and ethnic high-risk groups are over- represented in unvaccinated groups	Adjust for factors if measured and consider using a vaccinated group as a comparator
Earliest vaccinated groups have sustained higher risk	Health-care workers and care home residents	Adjust for factors if measured and stratify vaccine effectiveness analysis by phase of vaccine introduction
People who are vaccinated change behaviour over time in a way that is different to those who are unvaccinated	Differential adherence to NPIs and restrictions by vaccine status (eg, Green Pass or vaccine passports)	Adjust for NPI adherence alone or with mobility (not possible if using administrative databases)
People who are vaccinated have differential testing behaviour over time relative to those who are unvaccinated	Testing differs by vaccine status (eg, Green Pass or vaccine passports), travel-related testing, and use of home testing (eg, lateral flow tests) before accessing confirmatory tests	Test-negative design adjust for testing frequency in the analysis and exclude PCR-negative tests if they shortly follow lateral flow positive tests
Infection-derived immunity increases among people who are unvaccinated	Depletion of susceptible people because of higher rates of infection in those who are unvaccinated over time; this depletion is only an issue if the additional protection of vaccine in people with past infection is greater than those not previously infected	Test (or ask about) previous infection and exclude people with infection from analysis
Misclassification of COVID-19 deaths increases with time	Older people are more likely to die of all causes with time	Verify cause of death where possible
Denominator overestimation of people who are unvaccinated over time	Emigration of people initially in the cohort study out of the catchment area	Regularly correct denominator in cohort studies
Changes in positive predictive value of a COVID-19- positive test result	When prevalence is low for the same specificity, positivity predictive value will be lower, leading to a greater misclassification bias	Use tests with high positive predictive values and use symptomatic cases
Changes in interval between doses over time	Some countries changed dosing intervals several times because of vaccine supply fluctuations	Assess whether interval affects vaccine effectiveness in sensitivity analyses and consider restricting the analysis to the dominant dosing interval $\frac{1}{2} \left(\frac{1}{2} \right) = \frac{1}{2} \left(\frac{1}{2} \right) \left($
NPIs include mask wearing. NPI=non-pharmaceutical interventions.		
Table 4: Biases that can affect estimates of duration of vaccine effectiveness for COVID-19 vaccines		

effectiveness over time are as follows: the people who are vaccinated the earliest are at sustained increased risk of infection compared with those who were vaccinated later; people who are vaccinated change their behaviour and testing frequency over time increasing the likelihood of being infected or being detected as infected, particularly with increased mobility for those who can show vaccination status; and people who remain unvaccinated have increased infection-derived immunity leading to spurious interpretations of reductions in vaccine efficacy or effectiveness as waning protection. Because most of these biases are unmeasured, we cannot definitely establish which ones most affected the studies included in this analysis.

Our systematic review had several other potential limitations. First, given the rapid pace and multiple preprint publishing options for COVID-19-related content, it is possible that additional studies on vaccine duration of protection were not captured by our search strategy, and new studies will become available after our cutoff date. Second, many preprint studies included in this analysis could have their data changed in the eventual publication. Third, insufficient studies met our inclusion criteria to allow for meaningful comparisons between different vaccine platforms. Fourth, a small number of vaccines were evaluated, and from few geographical settings, which might not be representative of other settings with different epidemiological conditions in which duration of vaccine protection

might differ (eg, more or less previous infection). Fifth, few studies evaluated vaccine efficacy or effectiveness separately in younger people; the three studies that did so showed similar patterns of decrease in vaccine efficacy or effectiveness over time to that seen in adults of all ages and older people (appendix p 18). Sixth, no heterologous schedules were evaluated. Seventh, all included studies were published before the emergence and spread of the omicron variant. Lastly, we based our calculations on published or derived estimates of vaccine efficacy or effectiveness and their SEs rather than original person-level event data. One manifestation of this limitation is the necessity to introduce small adjustments to vaccine efficacy or effectiveness estimates of 100% to include these estimates in our model for the log-transformed relative-risk estimates. The potential bias in the summary vaccine efficacy or effectiveness estimates is small because there were only three vaccine effectiveness estimates of 100%, and two had wide CIs, which decreases their contribution in the regression model.

Further follow-up of vaccine efficacy or effectiveness against severe disease, the outcome that drives most COVID-19 policy decisions, for all vaccines beyond 6 months is needed to clarify how much more waning of protection might occur with longer duration since full vaccination. Continuing to produce reliable and vaccine-specific vaccine efficacy or effectiveness estimates over extended periods of time after vaccination against multiple outcomes, and in the setting of emerging

variants against which vaccine efficacy or effectiveness might be lower and waning occurs faster, such as the omicron variant, is crucial for COVID-19 vaccine policy and decision-making bodies.⁴⁹ Policy makers considering the use and timing of booster doses should integrate vaccine-specific and outcome-specific evidence of decreasing vaccine efficacy or effectiveness with other considerations, such as vaccine coverage and supply, prioritisation relative to primary-series vaccination, programmatic issues, and local COVID-19 epidemiology.

Contributors

DRF, MMH, MDK, and MKP conceptualised the study. MMH curated the data. LJA-R, NA, YG, and AH have published data that contributed to this analysis. All data included is in the public domain. MMH and MKP carried out the literature search and data collection. MDK did the formal data analysis. MDK and SZ contributed to the methodology. MMH administered the project. DRF supervised the project. DRF, MMH, MDK, and MKP contributed to the data visualisation. DRF wrote the original draft, and all authors contributed to data interpretation and writing, reviewing, and editing this manuscript.

Declaration of interests

MMH reports research grants from WHO, the Coalition for Epidemic Preparedness Innovations (CEPI), the Asian Development Bank (ADB), the Bill & Melinda Gates Foundation, and Pfizer (all paid to the institution). RA reports a contract from the US Centers for Disease Control and Prevention, a grant from the Chile Ministry of Science, and consulting fees from the Mayo Clinic and Chile Ministry of Health. YG reports research grants from the United States-Israel Binational Science Foundation (BSF) and the Israel Science Foundation. MJG reports research grants from the South African Medical Research Council and the Gates Foundation (all paid to the institution) and participation on a data safety monitoring board for a study on the effectiveness of COVID-19 vaccination against SARS-CoV-2-associated hospitalisation and death. AH reports research grants from United States-Israel Binational Science Foundation. KLO'B serves as the Secretariat for the WHO Strategic Advisory Group of Experts on Immunisation. MDK reports research grants from WHO, CEPI, ADB, and Pfizer (all paid to the institution) and consultancy fees from Merck.

Data sharing

All data included were derived from publicly available documents cited in the references. Extracted data are available upon request to the corresponding author.

Acknowledgments

We want to acknowledge the important contribution of the following individuals in being able to undertake this analysis: Anurima Baidya, Karoline Walter, Siqi Li, Hanane Issa, Parisa ShamaeiZadeh, and Marely Jurgensmeyer. We thank Dan-Yu Lin from the University of North Carolina, Chapel Hill, NC, USA for providing exact vaccine effectiveness estimates and CIs for his study. We also thank Alison L Hill and Yu Bin Na for their technical assistance in producing the figures.

References

- WHO. Guidance document: status of COVID-19 vaccines within WHO EUL/PQ evaluation process. 2021. https://extranet.who.int/ pqweb/sites/default/files/documents/Status_COVID_ VAX_15July2021.pdf (accessed Dec 8, 2021).
- 2 WHO. COVID-19 weekly epidemiological update, edition 50, 27 July 2021. 2021. https://apps.who.int/iris/handle/10665/343387 (accessed Nov 7, 2021).
- 3 Harder T, Koch J, Vygen-Bonnet S, et al. Efficacy and effectiveness of COVID-19 vaccines against SARS-CoV-2 infection: interim results of a living systematic review, 1 January to 14 May 2021. Euro Surveill 2021; 26: 2100563.
- 4 Harder T, Külper-Schiek W, Reda S, et al. Effectiveness of COVID-19 vaccines against SARS-CoV-2 infection with the Delta (B.1.617.2) variant: second interim results of a living systematic review and meta-analysis, 1 January to 25 August 2021. Euro Surveill 2021; 26: 2100920

- 5 Higdon MM, Wahl B, Jones CB, et al. A systematic review of COVID-19 vaccine efficacy and effectiveness against SARS-CoV-2 infection and disease. *medRxiv* 2021; published online Sept 25. https://doi.org/10.1101/2021.09.17.21263549 (preprint).
- 6 Kow CS, Hasan SS. Real-world effectiveness of BNT162b2 mRNA vaccine: a meta-analysis of large observational studies. *Inflammopharmacology* 2021; 29: 1075–90.
- Meggiolaro A, Schepisi MS, Nikolaidis G, Mipatrini D, Siddu A, Rezza G. Effectiveness of vaccination against symptomatic and asymptomatic SARS-CoV-2 infection: a systematic review and meta-analysis. *medRxiv* 2021; published online Aug 28. https://doi. org/10.1101/2021.08.25.21262529 (preprint).
- 8 Zeng B, Gao L, Zhou Q, Yu K, Sun F. Effectiveness of COVID-19 vaccines against SARS-CoV-2 variants of concern: a systematic review and meta-analysis. *medRxiv* 2021; published online Sept 26. https://doi.org/10.1101/2021.09.23.21264048 (preprint).
- 9 International Vaccine Access Center. Results of COVID-19 vaccine effectiveness & impact studies: an ongoing systematic review, methods. 2021. https://view-hub.org/covid-19/effectiveness-studies (accessed Dec 8, 2021).
- 10 Goldberg Y, Mandel M, Bar-On YM, et al. Waning immunity after the BNT162b2 vaccine in Israel. New Engl J Med 2021; 385: e85.
- Sterne JA, Hernán MA, Reeves BC, et al. ROBINS-I: a tool for assessing risk of bias in non-randomised studies of interventions. BMJ 2016; 355: i4919.
- 12 Sterne JAC, Savović J, Page MJ, et al. RoB 2: a revised tool for assessing risk of bias in randomised trials. BMJ 2019; 366: 14898.
- 13 Weekly epidemiological update on COVID-19. Nov 2, 2021. https://www.who.int/publications/m/item/weekly-epidemiological-update-on-covid-19---2-november-2021 (accessed Nov 7, 2021).
- 14 Breslow NE, Day NE. Statistical methods in cancer research, vol 2. In: International Agency for Research on Cancer Publications. The design and analysis of cohort studies, 1987: 1–406.
- 15 Kleinbaum DG, Kupper LL, Morgenstern H. Epidemiologic research: principles and quantitative methods. Belmont: Lifetime Learning Publications, 1982.
- 16 Kertes J, Gez SB, Saciuk Y, et al. Effectiveness of the mRNA BNT162b2 vaccine six months after vaccination: findings from a large Israeli HMO. *medRxiv* 2021; published online Sept 7. https://doi.org/10.1101/2021.09.01.21262957 (preprint).
- 17 Israel A, Merzon E, Schäffer AA, et al. Elapsed time since BNT162b2 vaccine and risk of SARS-CoV-2 infection: test negative design study. BMJ 2021; 375: e067873.
- Mizrahi B, Lotan R, Kalkstein N, et al. Correlation of SARS-CoV-2 breakthrough infections to time-from-vaccine; preliminary study. *medRxiv* 2021; published online July 31. https://doi.org/10.1101/ 2021.07.29.21261317 (preprint).
- 19 El Sahly HM, Baden LR, Essink B, et al. Efficacy of the mRNA-1273 SARS-CoV-2 vaccine at completion of blinded phase. New Engl J Med 2021; 385: 1774–85.
- 20 Thomas SJ, Moreira ED, Kitchin N, et al. Six month safety and efficacy of the BNT162b2 mRNA COVID-19 vaccine. medRxiv 2021; published online July 28. https://doi.org/10.1101/2021. 07.28.21261159 (preprint).
- 21 US Food and Drug Administration. FDA briefing document, EUA amendment request for a booster dose for the Janssen COVID-19 vaccine. Oct 15, 2021. https://www.fda.gov/media/153037/download (accessed Nov 7, 2021).
- 22 Chemaitelly H, Tang P, Hasan MR, et al. Waning of BNT162b2 vaccine protection against SARS-CoV-2 infection in Qatar.

 New Engl J Med 2021; 385: e83.
- 23 Martínez-Baz I, Trobajo-Sanmartín C, Miqueleiz A, et al. Product-specific COVID-19 vaccine effectiveness against secondary infection in close contacts, Navarre, Spain, April to August 2021. Euro Surveill 2021; 26: 2100894.
- 24 Thompson MG, Stenehjem E, Grannis S, et al. Effectiveness of Covid-19 vaccines in ambulatory and inpatient care settings. New Engl J Med 2021; 385: 1355–71.
- 25 Andrews N, Tessier E, Stowe J, et al. Vaccine effectiveness and duration of protection of Comirnaty, Vaxzevria and Spikevax against mild and severe COVID-19 in the UK. medRxiv 2021; published online Oct 6. https://doi.org/10.1101/2021. 09.15.21263583 (preprint).

- 26 Bruxvoort KJ, Sy LS, Qian L, et al. Effectiveness of mRNA-1273 against Delta, Mu, and other emerging variants. medRxiv 2021; published online Oct 1. https://doi.org/10.1101/2021.09.29.21264199 (preprint).
- 27 Self WH, Tenforde MW, Rhoads JP, et al. Comparative effectiveness of Moderna, Pfizer-BioNTech, and Janssen (Johnson & Johnson) vaccines in preventing COVID-19 hospitalizations among adults without immunocompromising conditions: United States, March-August 2021. MMWR Morb Mortal Wkly Rep 2021; 70: 1337-43.
- 28 Tartof SY, Slezak JM, Fischer H, et al. Effectiveness of mRNA BNT162b2 COVID-19 vaccine up to 6 months in a large integrated health system in the USA: a retrospective cohort study. *Lancet* 2021; 398: 1407–16.
- 29 Lin D-Y, Gu Y, Wheeler B, et al. Effectiveness of covid-19 vaccines in the United States over 9 months: surveillance data from the state of North Carolina. *medRxiv* 2021; published online Oct 26. https://doi.org/10.1101/2021.10.25.21265304 (preprint).
- 30 Nordström P, Ballin M, Nordström A. Effectiveness of covid-19 vaccination against risk of symptomatic infection, hospitalization, and death up to 9 months: a Swedish total-population cohort study. SSRN 2021; published online Oct 25. http://dx.doi.org/https://doi.org/10.2139/ssrn.3949410 (preprint).
- 31 Skowronski DM, Setayeshgar S, Febriani Y, et al. Two-dose SARS-CoV-2 vaccine effectiveness with mixed schedules and extended dosing intervals: test-negative design studies from British Columbia and Quebec, Canada. medRxiv 2021; published online Oct 26. https://doi.org/10.1101/2021.10.26.21265397 (preprint).
- 32 Tenforde MW, Self WH, Naioti EA, et al. Sustained effectiveness of Pfizer-BioNTech and Moderna vaccines against COVID-19 associated hospitalizations among adults: United States, March-July 2021. MMWR Morb Mortal Wkly Rep 2021; 70: 1156–62.
- 33 Irizarry RA, Robles-Fontán MM, Nieves EG, Cardona-Gerena I. Time-varying effectiveness of three COVID-19 vaccines in Puerto Rico. SSRN 2021; published online Oct 25. http://dx.doi.org/ https://doi.org/10.2139/ssrn.3957118 (preprint).
- 34 Poukka E, Baum U, Palmu AA, et al. Cohort study of covid-19 vaccine effectiveness among healthcare workers in Finland, December 2020–October 2021. medRxiv 2021; published online Nov 8. https://doi.org/10.1101/2021.11.03.21265791 (preprint).
- 35 Hall V, Foulkes S, Insalata F, et al. Effectiveness and durability of protection against future SARS-CoV-2 infection conferred by COVID-19 vaccination and previous infection; findings from the UK SIREN prospective cohort study of healthcare workers March 2020 to September 2021. medRxiv 2021; published online Dec 1. https://doi.org/10.1101/2021.11.29.21267006 (preprint).
- 36 Baden LR, Sahly HME, Essink B, et al. Covid-19 in the phase 3 trial of mRNA-1273 during the Delta-variant surge. medRxiv 2021; published online Sept 22. https://doi.org/10.1101/2021.09.17. 21263624 (preprint).

- 37 US Food and Drug Administration. BNT162b2 [Comirnaty (COVID-19 vaccine, mRNA)] evaluation of a booster dose (third dose) vaccines and related biological products advisory committee briefing document. 2021. https://www.fda.gov/ media/152161/download (accessed Nov 7, 2021).
- 38 Rosenberg ES, Dorabawila V, Easton D, et al. Covid-19 vaccine effectiveness in New York state. N Engl J Med 2022; 386: 116–27.
- 39 Dolgin E. COVID vaccine immunity is waning: how much does that matter? *Nature* 2021; 597: 606–07.
- 40 Hamady A, Lee J, Loboda ZA. Waning antibody responses in COVID-19: what can we learn from the analysis of other coronaviruses? *Infection* 2021; published online July 29. https://doi.org/10.1007/s15010-021-01664-z.
- 41 Bar-On YM, Goldberg Y, Mandel M, et al. Protection of BNT162b2 vaccine booster against covid-19 in Israel. N Engl J Med 2021; 385: 1393–400.
- 42 Barda N, Dagan N, Cohen C, et al. Effectiveness of a third dose of the BNT162b2 mRNA COVID-19 vaccine for preventing severe outcomes in Israel: an observational study. *Lancet* 2021; 398: 2093–100.
- 43 Levine-Tiefenbrun M, Yelin I, Alapi H, et al. Viral loads of Deltavariant SARS-CoV-2 breakthrough infections after vaccination and booster with BNT162b2. Nat Med 2021; 27: 2108–10.
- 44 Nunes B, Rodrigues AP, Kislaya I, et al. mRNA vaccine effectiveness against COVID-19-related hospitalisations and deaths in older adults: a cohort study based on data linkage of national health registries in Portugal, February to August 2021. Euro Surveill 2021; 26: 2100833.
- 45 Jara A, Undurraga EA, González C, et al. Effectiveness of an inactivated SARS-CoV-2 vaccine in Chile. N Engl J Med 2021; 385: 875–84.
- 46 Thompson MG, Burgess JL, Naleway AL, et al. Prevention and attenuation of covid-19 with the BNT162b2 and mRNA-1273 vaccines. N Engl J Med 2021; 385: 320–29.
- 47 Kahn R, Schrag S, Verani J, Lipsitch M. Identifying and alleviating bias due to differential depletion of susceptible people in postmarketing evaluations of COVID-19 vaccine. *medRxiv* 2021; published online July 19. https://doi.org/10.1101/2021.07.15.21260595 (preprint)
- 48 Khoury DS, Cromer D, Reynaldi A, et al. Neutralizing antibody levels are highly predictive of immune protection from symptomatic SARS-CoV-2 infection. *Nat Med* 2021; 27: 1205–11.
- 49 Strategic WHO SAGE roadmap for prioritizing uses of COVID-19 vaccines. Jan 21, 2022. https://www.who.int/publications/i/item/who-sage-roadmap-for-prioritizing-uses-of-covid-19-vaccines (accessed Feb 5, 2021).